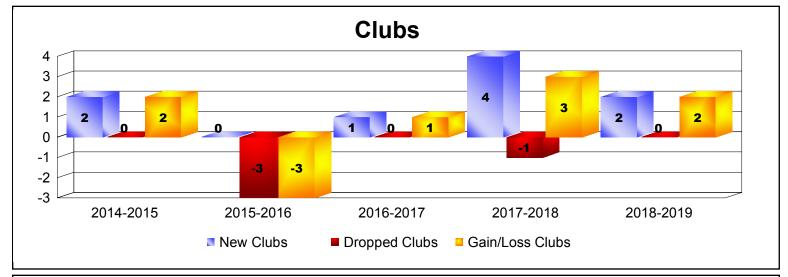
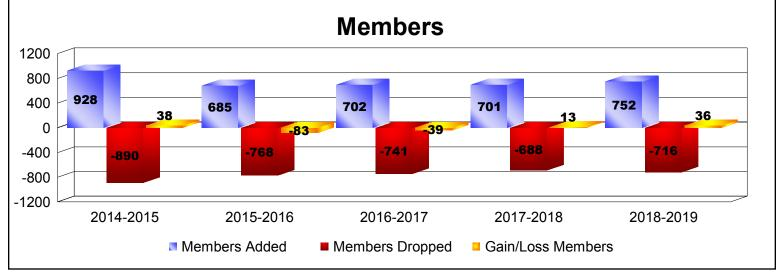
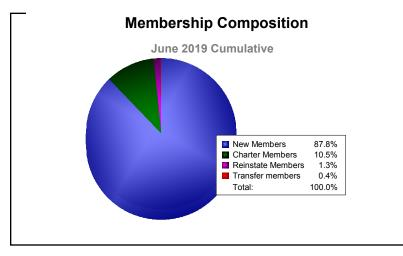
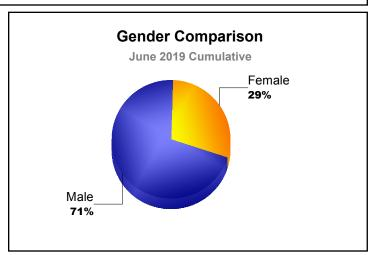
District 355 C
As of June 2019 Cumulative

Year	New Clubs	Dropped Clubs	Gain/ Loss Clubs	New Members	Charter Members	Reinstate Members	Transfer Members	Total Member Added	Total Members Dropped	Gain/ Loss Members
2014-2015	2	0	2	828	79	16	5	928	-890	38
2015-2016	0	-3	-3	648	5	23	9	685	-768	-83
2016-2017	1	0	1	645	24	25	8	702	-741	-39
2017-2018	4	-1	3	557	128	14	2	701	-688	13
2018-2019	2	0	2	660	79	10	3	752	-716	36
Average	2	-1	1	668	63	18	5	754	-761	-7









MBR0065 Page 1 of 1 10/3/2019 3:09:46PM